



## **VOUMARD 1000**



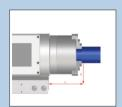
## WORK HEAD WITH DIRECT DRIVE 200

- For high-precision cylindrical grinding
- Rotating speed 1-1,000 rpm
- Roundness accuracy < 0.4 µm
- Lower part with fine adjustment ± 0.01°



#### **C-AXIS 200 (OPTIONAL)**

- For non-circular workpieces
- For thread grinding




#### LOAD WITH CHUCKED WORK

• 320 Nm with direct drive



## WORK HEAD WITH DIRECT DRIVE 50

- For high-precision cylindrical grinding
- Rotating speed I-3,000 rpm
- Roundness accuracy < 0.4 µm
- Lower part with fine adjustment ± 0.01°



#### LOAD WITH CHUCKED WORK

• 100 Nm with direct drive



#### **ONE-OF-A-KIND KINEMATICS**

- Reduction to two highly accurate linear and rotational axes each with positioning in nanoscale
- No auxiliary axes are necessary for dressers or measuring systems
- C-axis for non-cylindrical workpieces and thread grinding
- Simplified set-up and increased accuracy
- A compact machine with a wide range of parts of up to Ø 300 x 300 mm

#### **HYDROLIN® - HIGH-DYNAMICS HYDROSTATIC LINEAR AXES**

- · Positioning accuracy in nanoscale
- The wear-free linear motors feature integrated heat dissipation

#### **BASIS**

- FEM-optimized casting bed for high stability and durability
- Mechanical separation of machine and periphery for thermal stability and prevention of vibrations

### THE ULTIMATE INTERPLAY OF PRECISION & PERFORMANCE



#### **ERGONOMICS**


- · Optically and ergonomically advanced design
- Good overview of the grinding process
- Centrally arranged and easily accessible interfaces for table constructions
- Swivel- and height-adjustable control panel for optimized usability
- Well thought-out accessibility for inexpensive maintenance and service

#### **CNC CONTROL 31i-B**

- 19" LCD color screen with touch function
- BLUE Solution teach-programming with OBJECT Guide for guided and easy program creation on workpiece
- Windows 10 IoT IPC operating system
- A handheld device with security and setup functions
- Ethernet (RJ45) and USB 2.0 connection

#### **HYDROSTATIC B-AXIS**

- Fully-fledged NC axis
- Pre-stressed hydrostatic guidance
- Direct drive




#### **HYDROSTATIC X-/Z-AXIS**

- Pre-stressed hydrostatic guidance
- No stick-slip, no wear
- The finest correction possibilities
- High form accuracy
- Direct drive



#### **AUTOMATIC SLIDING DOOR**

- Relief for the operator
- Faster workpiece changeover times



#### **EASY TRANSPORTATION**

- Forklift
- Hook lifting machine
- Fast and easy installation



#### **AUTOMATION**

- Profinet interface
- Loading cell with high autonomy
- Project-specific solutions on request



### **WORKPIECE HOLDER WITH DRESSING TURRET**



#### **WORKPIECE CARRIER**

- Work head
- Max. 3 dressers
- Steady rests
- Power clamping device
- B2-axis



#### **DRESSING UNITS**

- Max. 3 dressers
- Up to 2 rotating dressers
- Firm dressing diamonds
- Form and profile rolls



#### **STEADY RESTS**

- · Hydraulic steady rests
- · 3-jaw steady rests



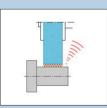
#### **B2-AXIS**

- Easy workpiece changeover
- Minimized dresser collision problematics
- Collision-free measuring position



#### INTEGRATED LIFTING SYSTEM

 Ergonomic Lifting system for table constructions




#### **CONTACT SENSORING**

- Gap control with up to 4 sensors
- Operation and display integrated into the controller

#### **WORKPIECE CARRIER**

Various steady rests can be installed on the workpiece carrier, such as tracking hydraulic grinding steady rests. The integrated lifting system can be used for lifting table constructions. This saves the crane of the machine.



#### **B2-AXIS ROTATING PART**

An additional B2-axis can be added optionally on the workpiece carrier side. This offers the following advantages:

- · Collision-free dressing
- · Improved accessibility while measuring
- Easy workpiece changeover
- · 3 dressing positions
- Automation of the loader system

The high-precision direct drive rotation axis can alternate between the grinding and dressing positions in < 2 seconds. The B2-axis has resolution of  $1 \times 10^{-8}$  degree and distortion-free clamping.


#### **C-AXIS**

With the possibility of X- and C-axis interpolation, VOUMARD 1000 allows grinding of non-cylindrical forms such as polygons, free contours and eccentrics. The rotary encoder with resolution of  $1\times 10^{-7} degree$  is installed directly on the work head. The non-circular motion is superimposed onto the grinding motions, so that the grinding machine can fall back on any grinding cycle including handwheel release for the X-axis.

### **EXTERNAL & INTERNAL GRINDING / ROTATING PARTS / EQUIPMENT**

#### WHEEL HEAD

The modular construction of the turret wheel head allows the 4 grinding spindle positions to be specified individually. The Internal grinding wheels measure up to max.  $\emptyset$  150 x 40 mm. The external grinding wheels up to  $\emptyset$  300 x 40 mm. Thanks to the flexible equipment, inside and outside diameters can be ground as well as flat surfaces.



#### **B1-AXIS ROTATING PART**

A high-precision rotating axis is installed for faster positioning of the wheel head. Workpiece changeover lasts < 2.5 seconds. The BI-axis with direct drive has a resolution of I  $\times$  10<sup>-8</sup> degree and distortion-free clamping.

With the B1-axis, up to 4 grinding spindle positions can be swiveled to the grinding position. Additionally, a fixed tactile measuring probe attached to the base body can be used for measurement tasks. The tactile measuring probe can measure internal and external diameters, shoulder positions and shoulder distances.

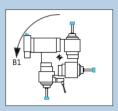
#### **WORKPIECE MEASUREMENT SYSTEM**

Automatic grinding wheel measurement. When swiveling the wheel head into the desired angular positions, the positions of the grinding wheel edges are automatically calculated. This offers the following advantages for the user:

- Programming with the effective masses according to the workpiece drawing and regardless of the swivel angle of the wheel head
- Renewed calibration of the swiveled grinding wheel in not required
- Simple and quick recording of the grinding wheel data when re-equipping the machine
- Workpiece management for external, surface and internal grinding is already integrated

#### **TURRET WHEEL HEAD**

- Individually configurable
- Compact
- 4 spindle positions
- FEM optimization
- Aluminum cooling-line



# INTERNAL GRINDING EQUIPMENT

 Oil-air lubricated HF internal grinding spindle of max. I 20,000 rpm (depending on the spindle)



- · Powerful and universal
- With or without process coolant through internal grinding spindle
- Grinding wheel measurements up to Ø 150 x 40 mm

## EXTERNAL GRINDING EQUIPMENT

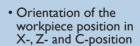
 External grinding with water-cooled motor spindles and 12.7 kW performance



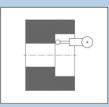
- Oil-air lubrication guarantees long durability
- Grinding wheel measurements up to Ø 300 x 40 mm

#### TACTILE MEASURING HEAD

• Mounted on the wheel head

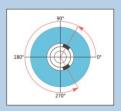


 Active measurement of the diameter and length



#### **BALANCING**

• Mounted on the wheel head



### FANUC CONTROLLER 31i — WITH KELLENBERGER HMI

The **BLUE Solution interface** from KELLENBERGER has a central focus on productive and flexible operation. All interactions are carried out by gestures on the 19" touch display. The latest generation of a reliable FANUC 31i controller runs in the background.

#### **BLUE SOLUTION**



The user interface was developed explicitly for grinding by our specialists in cooperation with customers. BLUE Solution supports users regardless of their level of experience in all important steps from setup to production.



#### **BLACK CAM SOLUTION**

NC programs for grinding and non-cylindrical grinding, grinding and truing of profiles and screw threads can be generated, simulated and analyzed with the additional BLACK CAM Solution software. The CAD-CAM software supports the structured creation, processing and management of all documents belonging to a workpiece.



#### **INDUSTRY 4.0**

The Security Interface ensures communication between the machine and the production network according to the highest IT security standard.

The optional Remote Diagnostic module facilitates efficient diagnosis in service cases and thus reduces downtimes. The machine is ready for Industry 4.0. With the ComGateway, which has a standard OPC-UA server, extensive information on process and machine status can be exchanged.

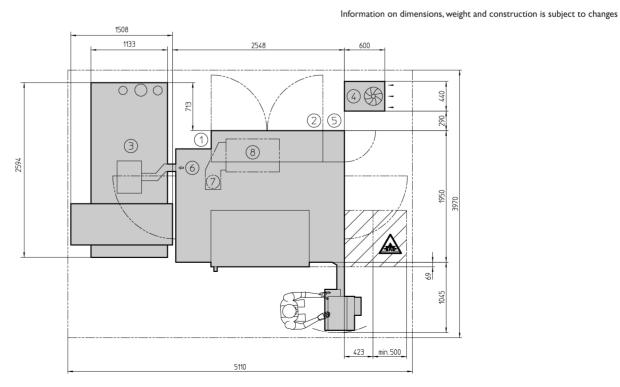


## **TECHNICAL DATA**

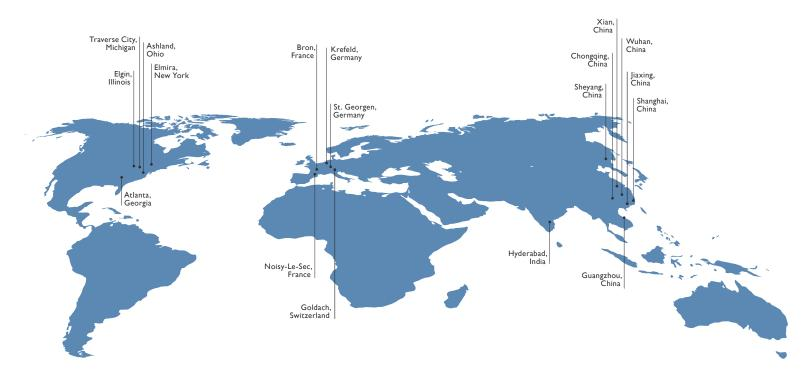
Characteristics			
Max. workpiece length	300		mm
Swing diameter	<300		mm
Max. workpiece diameter	<150 / <300		mm
Supply voltage	400 / 460		٧
Power consumption	35 - 80		Α
Atmospheric pressure	5.5		bar
Total weight	5'800		kg
Floor loading	8'100		N/m²
X-/Z-axis			
Travel	450		mm
Speed	<20		m/min
Resolution	2.5 x 10 <sup>-6</sup>		mm
B axis			
Instrument swivel range	330		٥
Workpiece swivel range	225		٥
Resolution	I x 10 <sup>-8</sup>		0
Turret wheel head			
Rotational speed range (depending on the spindle)	<120'000		rpm
Max. number of spindles	4		-
Peripheral speed	50		m/s
Internal grinding wheel	max. 150x40		mm
Max. internal grinding length	250		mm
Mounting hole of the internal grinding spindle	150		mm
External grinding wheel	300×40		mm
Max. external grinding length	150		mm
Work head	Work head 200	Work head 50	
Rotational speed range	1-1000	1-1500 / 1-3000	rpm
Mounting cone	MK5	MK4	-
External short taper adapter	ISO 702-1: Size 5	ISO 702-1: Gr. 3	-
Workpiece weight	< 200	<50 / < 20	kg
Load on chucked work	< 320	< 100	Nm
Resolution	I x 10-7	-	0
CNC controller			
EANILIC	EANILIC 21: D		

FANUC FANUC 31i-B -

**SETUP PLAN 300** 



### HARDINGE WORLDWIDE





Hardinge is a leading international provider of advanced metal-cutting solutions. We provide a full spectrum of highly reliable CNC turning, grinding, and honing machines as well as technologically advanced workholding accessories.

The diverse products we offer enable us to support a variety of market applications in industries including aerospace, agricultural, automotive, construction, consumer products, defense, energy, medical, technology, transportation and more.

We've developed a strong global presence with manufacturing operations in North America, Europe, and Asia. Hardinge applies its engineering and applications expertise to provide your company with the right machine tool solution and support every time.

#### **AMERICAS**

GEORGIA Hardinge Corporate 79 W Paces Ferry Rd, 2F Atlanta, GA 30305 P. 800.843.8801

ILLINOIS Hardinge 1755 Brittania Dr Unit 1A Elgin, IL 60124

MICHIGAN Forkardt 2155 Traversefield Dr Traverse City, MI 49686 P. 800.544.3823 E. tcsales@forkardt.com

NEW YORK Hardinge 1 Hardinge Drive Elmira, NY 14903 P. 800.843.8801 E. info@hardinge.com

OHIO
Ohio Tool Works
1374 Enterprise Parkway (TR 743)
Ashland, OH 44805
P. 419.281.3700
E. sales@ohiotoolworks.com

#### **EUROPE**

SWITZERLAND Hardinge Kellenberger AG Thannäckerstrasse 22 CH-9403 Goldach P. 41 71 2429111 E. info@kellenberger.net

GERMANY Hardinge GmbH Fichtenhain A 13c 47807 Krefeld P. 49 2151 49649 10 E. info@hardinge-gmbh.de

J.G. Weisser Söhne GmbH Johann-Georg-Weisser-Straße 1 78112 St. Georgen P. +49 7724 881-0 E. info@weisser-web.com

FRANCE Jones & Shipman SARL 8 Allee des Ginkgos BP 112-69672 Bron Cedex, France

#### ASIA

CHINA Hardinge Machine (Shanghai) Co. Ltd. 1388 East Kangqiao Road Pudong , Shanghai 201319 P. 0086 21 3810 8686